INH Product Specification



Sunpal Power Co., Ltd. Tell: +86 551 6586 5992 Web: www.sunpalpower.com

Address: West Changjiang Road, Shushan District, Hefei City, Anhui Province, China.

1. Product Introduction





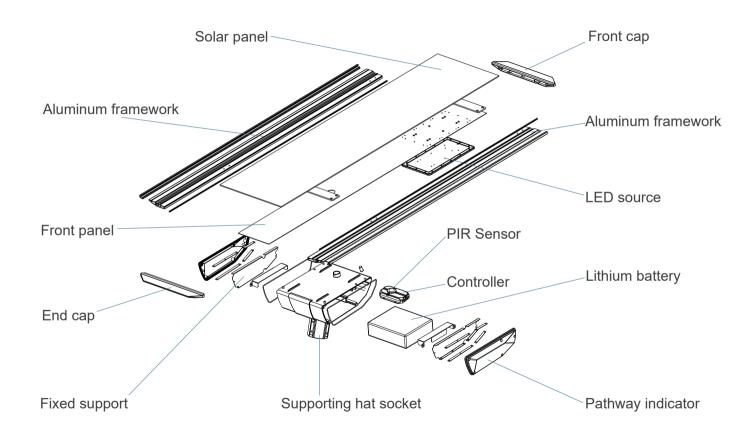
On the principle of eco-friendly and intelligent application, this integrated solar LED street light was born to solve the problem of high-expense electricity or lacking electricity in some areas, by using the solar power energy. Well-designed by our senior ID engineer, super-thin body design of 26mm thickness, detachable battery storeroom and RGB indicator makes it more artistic and easier to operate.





2. Product structure







3. Function characteristics





PIR sensor: Check if somebody under the light through human infrared sensor, and adjust the brightness accordingly.



APP control: Completely controlled by bluetooth APP, including turn on/off the light, read the light data and so on.



Pathway indicator: Alert the drivers to pay attention by pre-indicating the front road status, especially in rainy or foggy days.



Detachable battery storeroom: Easier to replace the battery or controller, no need to disassemble the light.



4. Product advantages



Compared with LED street light

- 1. Supplied by solar power energy, eco-friendly and no electricity charges;
- 2. DC12V power supply system, more safety than commercial electricity;
- 3. Easier installation, no buried cable;
- 4. Lower maintenance cost, all the problems will be found on smartphone APP;
- 5. All the lights are independent, won't affect each other if any problems occur;
- Time control and light control, will automatically turn on/off according to the real-time environment, and can set lighting time in different periods.

Compared with other solar street light

- Self-designed and self-developed, exclusive private mold;
- All the components, such as solar panel, battery packing and controller, are entirely produced and tested by our workshop, which makes the quality control better;
- Choose raw materials from major brand suppliers, such as Bridgelux;
- 4. All the lights will be under aging test for 72 hours to guarantee the quality before shipping;
- 5. Patent bluetooth APP, can turn on/off the light, read the data, troubleshooting and so on;
- With detachable battery storeroom, easier to replace the battery or controller, no need to disassemble the light;
- 7. We provide 5 years warranty.



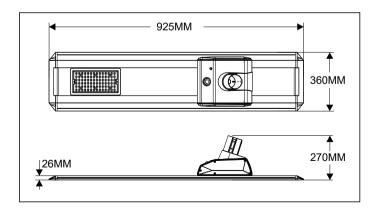
5.Basic parameter:INH-30W

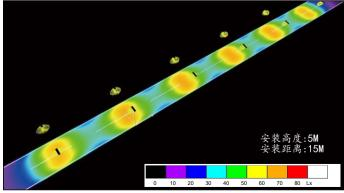


Electrical Characteristic	
Rated Power	30W
Solar Panel	18V/45W
Lithium Battery	230.9WH
Charging Time	6-8H
Discharging Time	>36H
Working Temperature	-25℃~+65℃
Switch Threshold	15LUX
Sensing Distance	≤ 12M

LED Parameters	
LED	42pcs 5050LED
Lumen Flux	3900-4500LM
Luminous Efficiency	130-150LM/W
Light Distribution	Batwing Type
Color Temperature	2800-6500K

Mechanical Specification	
Light Body Size	925*360*270MM
Weight	13.2KG
Installation Height	4-6M
Pole distance	12-18M





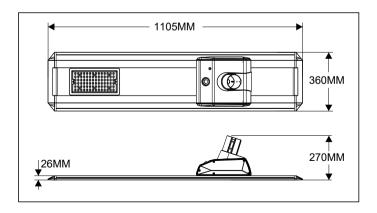
5.Basic parameter:INH-40W




Electrical Characteristic	
Rated Power	40W
Solar Panel	18V/55W
Lithium Battery	288. 6WH
Charging Time	6-8H
Discharging Time	>36H
Working Temperature	-25℃~+65℃
Switch Threshold	15LUX
Sensing Distance	≤ 12M

LED Parameters	
LED	42pcs 5050LED
Lumen Flux	5200-6000LM
Luminous Efficiency	130-150LM/W
Light Distribution	Batwing Type
Color Temperature	2800-6500K

Mechanical Specification		
Light Body Size	1105*360*270MM	
Weight	14.7KG	
Installation Height	5-7M	
Pole distance	15-21M	





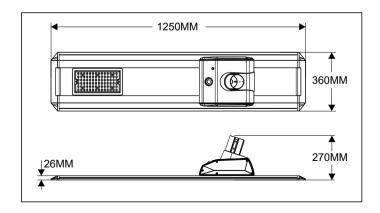
5.Basic parameter:INH-50W

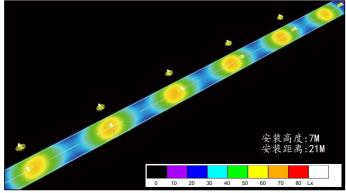


Electrical Characteristic	
Rated Power	50W
Solar Panel	18V/65W
Lithium Battery	346.3WH
Charging Time	6-8H
Discharging Time	>36H
Working Temperature	-25℃~+65℃
Switch Threshold	15LUX
Sensing Distance	≤ 12M

LED Parameters	
LED	60pcs 5050LED
Lumen Flux	6500-7500LM
Luminous Efficiency	130-150LM/W
Light Distribution	Batwing Type
Color Temperature	2800-6500K

Mechanical Specification	
Light Body Size	1250*360*270MM
Weight	15.9KG
Installation Height	6-8M
Pole distance	18-24M







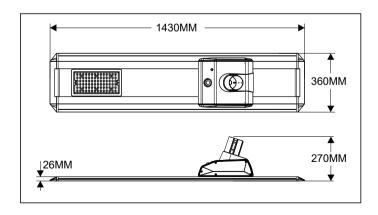
5.Basic parameter:INH-60W

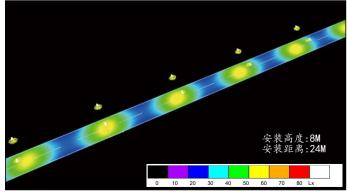


Electrical Characteristic	
Rated Power	60W
Solar Panel	18V/75W
Lithium Battery	404WH
Charging Time	6-8H
Discharging Time	>36H
Working Temperature	-25℃~+65℃
Switch Threshold	15LUX
Sensing Distance	≤ 12M

LED Parameters	
LED	60pcs 5050LED
Lumen Flux	7800-9000LM
Luminous Efficiency	130-150LM/W
Light Distribution	Batwing Type
Color Temperature	2800-6500K

Mechanical Specification	
Light Body Size	1430*360*270MM
Weight	18.3KG
Installation Height	7-9M
Pole distance	21-27M





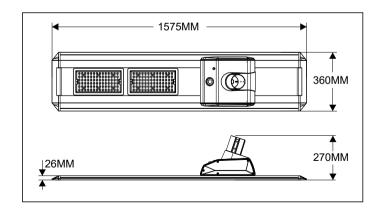
5.Basic parameter:INH-80W

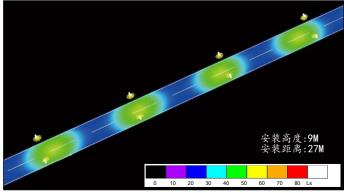


Electrical Characteristic 80W Rated Power 18V/85W Solar Panel Lithium Battery 519.4WH Charging Time 6-8H **Discharging Time** >36H Working Temperature -25℃~+65℃ Switch Threshold 15LUX Sensing Distance ≤ 12M

LED Parameters	
LED	84pcs 5050LED
Lumen Flux	10400-12000LM
Luminous Efficiency	130-150LM/W
Light Distribution	Batwing Type
Color Temperature	2800-6500K

Mechanical Specification		
Light Body Size	1575*360*270MM	
Weight	20KG	
Installation Height	8-10M	
Pole distance	24-30M	





5.Basic parameter:INH-100W

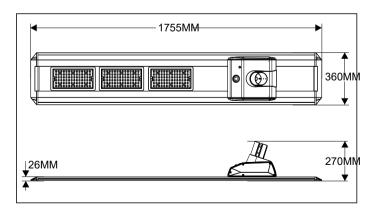


Electrical Characteristic Rated Power 100W Solar Panel 18V/95W Lithium Battery 692.6WH Charging Time 6-8H Discharging Time >36H Working Temperature -25℃~+65℃ Switch Threshold 15LUX

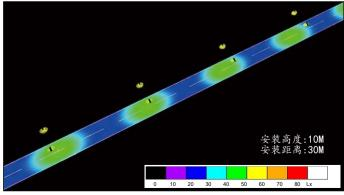
Sensing Distance

LED Parameters		
LED	126pcs 5050LED	
Lumen Flux	13000-15000LM	
Luminous Efficiency	130-150LM/W	
Light Distribution	Batwing Type	
Color Temperature	2800-6500K	

Mechanical Specification		
	Light Body Size	1755*360*270MM
	Weight	22.8KG
	Installation Height	9-11M
	Pole distance	27-33M



≤ 12M



5.Basic parameter:INH-120W

≤ 12M

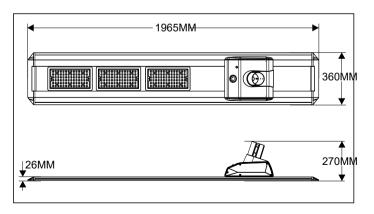


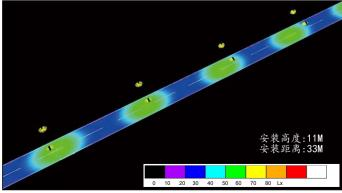
Electrical Characteristic		
	Rated Power	120W
	Solar Panel	18V/105W
	Lithium Battery	808WH
	Charging Time	6-8H
	Discharging Time	>36H
	Working Temperature	-25℃~+65℃
	Switch Threshold	15LUX

Sensing Distance

LED Parameters			
LED	126pcs 5050LED		
Lumen Flux	15600-18000LM		
Luminous Efficiency	130-150LM/W		
Light Distribution	Batwing Type		
Color Temperature	2800-6500K		

Mechanical Specification			
Light Body Size	1965*360*270MM		
Weight	23.8KG		
Installation Height	10-12M		
Pole distance	30-36M		





6. Applications



Wide range of application, can satisfy the lighting requirement in most areas, the pathway indicator also can be another scenary of the urban infrastructure;

Can be used in traffic road, highway, main street, outdoor parking lot, square and scenic spot etc.









7. Installation and maintenance



1 Installation

Installation steps as follows,







(1) . Insert the pole into the hat socket

(2). Fasten the 6 screws with tools

(3). Stand the pole upright

2.Maintenance

The first month after installation and later every 6 monthes:

- ◆ Regularly clean the solar panel from dirt spots, dusting or other kinds of soiled is suggested to assure the charging efficiency;
- ◆ Regular maintenance is suggested to keep the locking screws of pole are secured to the ground, and keep the pole clear from rust or corrosion.

3. Warranty

Product Warranty: We provide 5 years warranty.

Disclaimer Declaration:

- ◆ The manufacturer shall not be responsible or liable for failure to perform all or any portion of this specification due to earthquake, flood, thunder or other natural hazards, and fire disaster which not caused by our products;
- ◆ The manufacturer shall not be responsible for damage and loss casued by any unforeseen events such as theft, traffic accidents;
- ◆ The manufacturer shall not be responsible for loss which not complied with this product manual;
- ◆ The manufacturer shall not be responsible for loss which caused by use in conjunction with irrelevant our products.

